

welcome to your floating paradise





oh, hello there!

welcome to armada. we are so pleased to meet you!

Here is everything you need to prepare for your week of island hopping adventures. Have a read through and let's get excited...

- Pre-travel checklist
- Travel tips
- Arrival and departure info
- Money money money
- Your floating home
- What to expect from the week
- Competitions and time to play
- How to stay safe
- Helpful hints and tricks
- Your friendly hosts





the world of armada

7 days | 7 bays

island to island, party to party

explore ã



island hop safari · paradise picnics · explore caves & coves · natural bay dips · crystal blue dives · hidden trails

ã play



wave olympics · love boats · daily floatie time · flamingle · splash up · the armada · boom - play · floating bingo · wave rave · inflatable heaven. on board soundtracks.

party ã



sundown takeovers off-shore floating open and close parties clubs nights ion a beach party in a cave hula hula carpe diem tropic floatie party the after party moonstruck raft party après sea time disco at sea

ã experience



sunrise breakfasts · beachside brunches · anchor down feasts · konoba bbq banquets · après soleil on deck · flag odyssey

be ã



swim every day in turquoise paradise · soak in the sun · skies full of stars · waveside meditations · shimmer sessions: yoga at dawn · breeze & mind · parade of flags



armâda



before you travel...

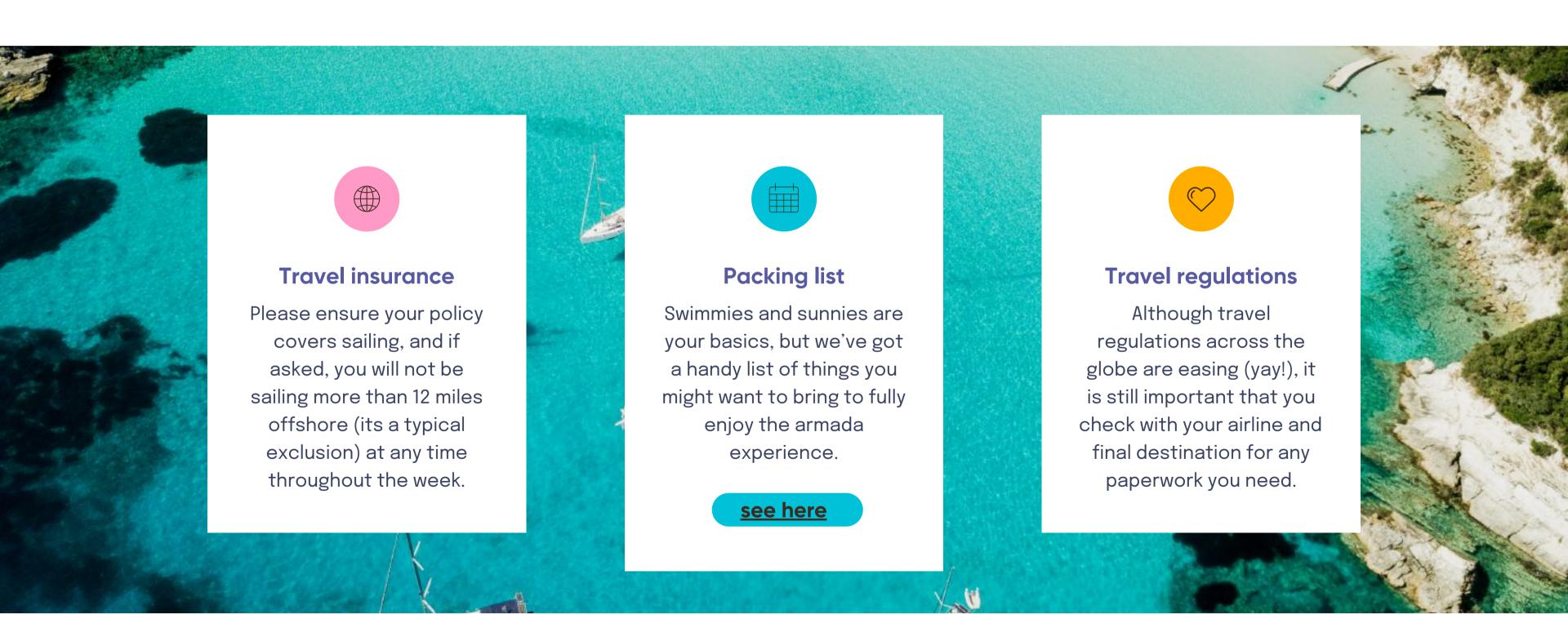
have a read through the following pages to check you have what you need for what we hope will be the best week of your life. travel has certainly eased up but we still encourage you to check all requirements

...and remember to check your passport is valid

check travel here

armãda

pre-travel checklist





getting to base

the closest airport to our base is Split Airport. You can also fly to Zadar or Dubrovnik, which means a longer transfer in Croatia, but prices are often cheaper. From here...









taxi

Metered taxis operate from the airport. The journey to our base will cost around 400 - 500 kuna (£30 - £40). Uber is also pretty reliable and normally much cheaper!

more info

bus from split

A local bus runs from Split Airport to Split Town. See information signs in the airport. The journey time is around 45 minutes and costs around 100 kuna (£8)

info here

bus from zadar

If flying into Zadar Airport, a bus from Zadar to Split takes around 2 hours and costs approximately £20 per person.

bus to zadar

zadar to split

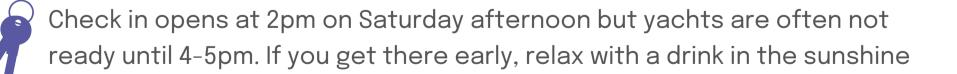
transfers

JamTransfer is a multinational company dedicated to airport taxi and transfer services if you would prefer to book in advance

more info

You'll start and finish your week with armada in the same base marina. All of which are easy to access. The addresses for all bases are listed below. Please check your email to see which base you are allocated to.

- SPLIT ACI: Uvala Baluni 8, 21000, Split, Croatia < click here!
- MARINA SEGET: Marina Baotić, Don Petra Špike 2a, 21218, Seget Donji < click here!
- TROGIR: Trogir ACI, Put Cumbrijana 21220, Trogir, Croatia < click here!
- MARINA KASTELA: F. Tuđmana 213, 21213 Kaštel Gomilica Croatia < click here!
- MARINA FRAPA: Uvala Soline 1, Marina Frapa, 22203, Rogoznica, Croatia < click here!



- If you're arriving after 7pm, we will be in touch to arrange your check in
- Checkout...we will return to base by 3pm on Friday afternoon. You must be off your yacht by 9am on the Saturday morning (you can stay on it Friday night)





money money money

At check-in you'll need to pay your 600 Kuna arrival fee to cover mooring fees, diesel & tourist tax for your week. This can be paid in Kuna (600kn) or Euro (€80). Cash machines are readily accessible and widely available. ATMs usually accept standard international credit and debit cards including Visa and Mastercard and travel cards including Monzo.

£1 = 8.5 kuna



armãda

your floating home

Your yacht is your home for the week, and unless you packed Dobby the house elf in your suitcase, keeping it clean and tidy is down to you. It's pretty simple- leave it just as you found it.

The charter companies will charge an additional cleaning fee if the yachts are returned in a poor state, so keep your yacht clean and tidy throughout the week to save a big cleaning job one your final morning.

Also, remember when the sails go up on a yacht, the yacht leans to one side, so anything not secured can fall into the sea. Therefore, it's best practice to put everything away in your cabin once you've finished using it, to save mess or damage to belongings while out on the water.

remember to fly your flag high

And follow the armada floating soundtracks to play out on deck; a different beat for different times of the day



your armâda week

the route and event programme are subject to change depending on the weather

we cannot wait to show you what the armada is all about, we really do believe it is the holiday of a lifetime and we are here to make sure you have the best time.

saturday


base island

day:

- · Check in from 2pm
- · Explore the local town
- · stock up on food and drinks

today's highlights:

· Fly your flag high



- Welcome drinks (powered by Jubel) from 6pm
- Explore the local bars (your hosts will give you recommendations)



sunday

Supetar

lunch:

· At anchor - swim stops

apres:

- · Floatie time let's get tropical
- · Hosted by OOSC (prizes to be won)



today's highlights:

· First sail and island hop

pre-drinks:

· Pre-drinks on your yacht

night:

- · armada Welcome party
- · Cocktails on the beach

tuesday Bol

morning:

monday

Hvar

morning:

· Mindful morning-

waveside meditation and

stretch

Explore the caves, coves

and castles

today's highlights:

· Fancy a hike to the castle? GOT fans beware!

pre-drinks:

Meet your fellow flotilla

crews. Soundtracks and

party games ready

· We party @ Hula Hula and

Carpe Diem Island for views

of unbelievable sunsets.

night:

day:

· Dive school - early morning scuba dives (your host can help you book this)

day:

- · Zlatni Rat one of the World's best beaches
 - · Wave Olympics @ the inflatable waterpark

- - o apres:

· It's all about the watersports today

pre-drinks:

· Sundowners at Varadero Bar

night:

· As the sun sets, join us as we head to an epic nightclub beachside (585 club)

lunch:

- · At Anchor Swim Stops
- · Picnic feast anyone?

· Floatie time - Flamingle

today's highlights:

wednesday

rafted in a bay

- morning:
- · Sunrise SUP Wind and kite surfs available to hire
 - lunch:
- BBQ feast: lunch ashore at a traditioal Croatian konoba BBQ (your skipper will give you recommendations)
 - o apres:
 - · Jubel boat bingo
 - · (prizes to be won)

today's highlights:

- · Moonstruck Raft party
 - night:
- We'll raft the whole armada into a huge tunnel raft, creating the ultimate floating dance floor and playground
- Party under the stars

thursday

Primosten

- morning:
- Mindful morning sunrise breakfasts
 - day:
- Dress code: Fancy, as in fancy dress. Tribe up your boat in your chosen threads for charity
 Regatta/ parade of flags
 - lunch:
- At anchor picnics
 Swim to and explore the beach

today's highlights:

 island bangets - let our hosts recommend some of the best island eateries, indulge and enjoy.

night:

 Closing party to celebrate the way we should at the Aurora Club





friday

back to base

- lunch:
- · Farewell lunch

today's highlights:

- The memories of the week
- pre-drinks:
- The final mingle
 - night:
- · Explore at leisure



daily floatie time (après sea)



sundowners & moonlit parties



island hop & explore

saturday

home time

say your goodbyes to lifelong friends

armãda

thursday on **armãda** is the flag parade

and your opportunity to get fancy

in a fancy dress kinda way

On Thursdays, we get ready creative, sparkly & fun on armada. It's when we set sail as The Parade of Flags... think of a regatta with lots of colour and some healthy competition. For those who fancy getting fancy, we encourage your adventurous style. Whether that be the trusty togas, sailing super heros or mystical mermaids, choose your vibe and live your best lives. Prizes will be awarded to the best crew.

And to make this day even better, it's all for a good cause. Participating boats will be asked to make a donation to Surfers against Sewage



raising money for a great cause



fruit bowl



kit up your crew with...

OOSC swinwear summer is here





Not only will our colourful partners @ 00SC swim be joining us out at sea for some island hopping shenanigans, but they're offering an exclusive discount for you and your crew to get kitted out armada style. Check it out. Matchy Matchy

exclusive discount code: armadababy

shop here

next day delivery



competition

look out on social for how to win kit for your entire boat.
Follow us here



shopping list

armãda

a handy list to use when grabbing those all important yacht provisions for the week ahead as well as some FUN inspiration to get creative on deck.

Check out our food shopping guide and a few cheeky, sunshine filled recipes brought to you by MasterChef quarter finalist and all round food lover, Hannah Gregory <u>@wandersups</u>

- Sunrise breakfasts
- armada cocktail recipes
- Simple yet super tasty pasta recipe
- Anchor down lunchtime feast ideas

get your list & inspo here

WanderSups |||



armâda your route

Our usual route will take you to the islands of Brac & Hvar, as well as stops on the mainland coast.

Due to weather we cannot guarantee the exact route each week, but typically we'll visit Supetar on Brac on Sunday, Hvar Town Monday, Bol (Brac Island) Tuesday, boat parties under the stars on a Wednesday and visit Primeston on a Thursday for our final night party





respect the area & keep safe





personal responsibility

Your safety is of paramount importance to us. We are not here to mother you and there is a huge amount of personal responsibility that must be taken on board by each and every person. Look after each other



water safety

Please remember that you are surrounded by water, which adds a certain 'danger' level to the holiday, particularly when drinking is involved. Look after yourself and each other. Take care around the water, stepping on and off your yacht and walking on pontoons

drinking: the rules

- 1. Do not sail your yacht if you have been drinking.
- 2. Do not swim in the ocean if you have been drinking.
- 3. Do not operate a dinghy, with or without an outboard engine if you have been drinking.
- 4. If drinking on board your yacht at night when at anchor, we ask that you wear a lifejacket. You may look a bit silly but hey, it's worth it
 - 5: Please be careful in shallow waters- do not dive in!

of follow, float & win



Follow @armada_week on Instagram and Tik Tok for...

- Regular competitions to win treats from armada and our generous partners
- Live takeovers from your favourite
 ambassadors, so you can see exactly what to
 expect when it's finally your turn to join us there
- Onsite updates for all your summer and lifestyle inspo and tips form the locals with best restaurant picks and bars up on stories each day

Sharing your own content with your friends when you're here?

Use our specially created gifs by searching "armada_week".

armãda

And remember to tag us @armada_week

Take part in our scavenger hunt; the more you find and the more you post - the more chances to WIN. Make sure you tag us and use the #armadascavenger22. Your host will give you the hitlist! Interpret the challenges as you wish!

Prizes up for grabs:

the gold

Get entered into our draw to win goodie bags with treats from Jubel, OOSC and SunGod and more worth £250 for the most stories and feed posts that we're tagged in

the silver

Get entered into our draw to win A VIP portside feast experience on your final night worth £100 if you complete our scavenger hunt

the jewel

OOSC swim goodies up for grabs just for content that makes us go AWH or OOOO

Make sure you TAG US or you won't be entered!



follow & float with us

armada meet your hosts

some faces you may see at sea (or at the bar)



abbie party starter



anna media guru



brad disco pro



katie island hopper



bhav expert host



finn smile on sea



ross vibe guide



cristal sun queen



meg wave maker

top tips for enjoying your week



extra things you can do



be your own DJ:

Don't forget to curate your own Spotify playlist with your fave banging tunes for pure positive vibes Some of the boats will have bluetooth but bring an aux cord with you to be safe.



hang with the flotilla. we're a force on the move:

Expect there to be a flotilla of boats on your week, each sailing independently. Throw yourself into our specially designed evening events to get to know everyone. You never know, you might meet your besties for life...



don't risk low battery mode:

Although there will be USB ports on board, you might want to bring a battery pack to make sure your phone stays powered, so you can capture those all-important 'gram-worthy pics and vids



no roads (or sea sickness) where we're going.

We sail on flat waters like a lake, so you're unlikely to suffer from seasickness. If you are prone to being a bit queasy on boats, bring some Stugeron and stay on deck when the yachts are moving.



want even more adrenaline?

Speak to a member of the team to book even more thrilling watersports or land adventures like Vespa riding, jet skiing or paragliding.



learn the lingo:

Check out our lowdown on all sea terms. Think pirates after a few beers.



swap suitcases for soft luggage:

the cabins are cosy and the storage is tricky for hard cases so bring duffels or backpacks instead.



card/party games:

To liven up those drinking games.



keep in touch:

Use a WhatsApp group for your everyone on your yacht, to easily communicate plans throughout the week.



sunscreen sunscreen:

we cannot emphasize this enough



get on the road, sorry, sea:

Aim to leave between 10/11am each morning. It's easy to lounge around until after mid-day, but the yachts need to get into harbour and are parked by 4/5 most days, so don't waste valuable swim time hanging around each morning.



don't lose your boat:

On arrival, take a photo of your yacht name (it's on the back of the yacht) and save the photo as your screen saver on your phone. All yachts look very similar when you're returning back to them after a couple of drinks, things can get a little tricky sometimes

this is waiting for you

see you soon

GIA E



contacts for you

If you need anything on your way to base, please call Olly (+44 7584 071886) or James (+44 7739 731329)

On the way to base, you should receive a message from your skipper (on whats app) who from that point on will be your man point of contact.

have a great time

and don't forget to follow and float with us here

